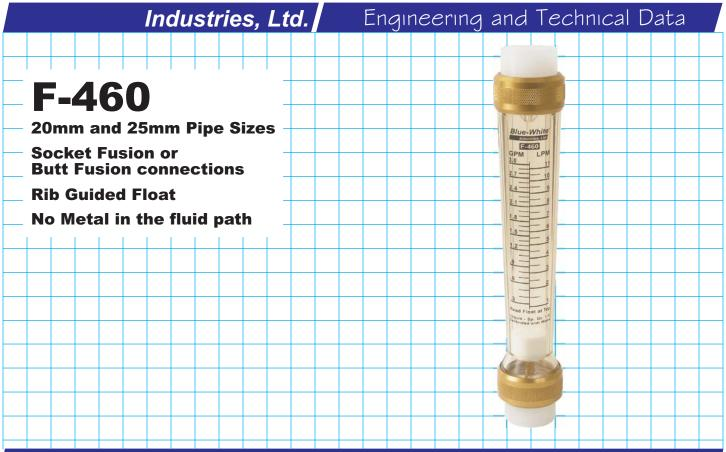
Blue-White

Variable Area Flow Meters



Features:

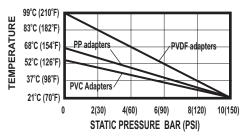
- Polysulfone meter body resists high temperatures and pressures.
- Teflon float and optional PVC, Polypropylene or PVDF adapters for corrosive applications.
- Rib guided float.
- No metal in the fluid path.
- Direct reading permanent scale.

Specifications:

Max. working pressure:10.3 bar (150 PSI) @ 21° C (70° F) Max. fluid temperature:

maxi nata tomporataron	
PVC adapters:54° C (130° F) @ 0 Bar	
Polypropylene adapters:65° C (150° F) @ 0 Bar	
PVDF adapters:	
Full scale accuracy:+/- 2.5%	
Calibration fluid:water, specific gravity 1.0	
Scale length:100mm	
Environment: Not for direct sunlight exposure.	
Approximate shipping wt:0.45 kg (1 lb.)	

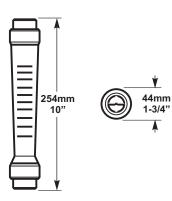
Maximum Temperature vs. Pressure



Materials of Construction:

Polysulfone
PVC (optional Polypropylene & PVDF)
Viton [®] (optional EP)
Anodized Aluminum (optional PVC)
Teflon
Polysulfone

Dimensions:





Installation Requirements:

1. Misalignment will damage the meter!

Flowmeter must be installed in an exact vertical plane to ensure accuracy. Be certain of proper plumbing alignments. Misalignment may cause the o-ring seals to leak. The meterbody material can be damaged by UV rays. Do not install in direct sunlight.

2. Pipe dope and glue will damage the meter!

Use only Teflon® tape on the threaded adapters. The meter body and plastic fittings cannot tolerate PVC Glue and/or pipe dope. Even fumes can cause severe damage. If you are installing your flowmeter to a glued pipe configuration, install the flowmeter after all glued fittings are dried and lines are purged of all fumes. Never hold the meter body with pliers or like tools. Union nuts should be hand tightened only. DO NOT OVER-TIGHTEN!

3. Vibration and heavy loads will damage the meter!

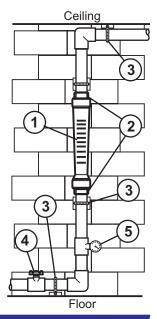
Wall, floor and ceiling mounts and supports must be carefully aligned with the meter body and sturdy enough to support the plumbing and prevent vibration. Never allow the flowmeter to support the weight of related piping.

4. Solenoid valves will damage the meter!

Avoid a system that will impose a sudden burst of flow to the meter. Such a burst will cause the float to impact the float stop with destructive force. Solenoid valves, or other quick opening valves cannot be used unless meter is protected against sudden bursts of flow.

5. High pressures and temperatures will damage the meter!

The maximum acceptable temperature and pressure is interdependent. The maximum acceptable working pressure is dependant on the actual fluid temperature. The maximum acceptable fluid temperature is dependant on the actual working pressure. (see Temperature Vs. Pressure chart).



Flow Range and Model Options:

Models with Socket Fusion connections

- Models for Liquid with PVC adapters

MODEL NUMBER	Dual Sca U.S.GPM	le Range LPM	Pipe DN	Float Material	Adapter Material
F-46010LX-11P	0.1 to 1.2	0.4 to 4.4	20mm	Teflon	PVC
F-46010LX-15P	0.1 to 1.2	0.4 to 4.4	25mm	Teflon	PVC
F-46020LX-11P	0.2 to 2.0	0.8 to 8.0	20mm	Teflon	PVC
F-46020LX-15P	0.2 to 2.0	0.8 to 8.0	25mm	Teflon	PVC
F-46030LX-11P	0.3 to 3.0	1.0 to 11	20mm	Teflon	PVC
F-46030LX-15P	0.3 to 3.0	1.0 to 11	25mm	Teflon	PVC
F-46050LX-11P	0.5 to 5.0	2.0 to 20	20mm	Teflon	PVC
F-46050LX-15P	0.5 to 5.0	2.0 to 20	25mm	Teflon	PVC

- Models for Liquid with Polypropylene adapters

	-				-
MODEL NUMBER	Dual Sca U.S.GPM	le Range LPM	Pipe DN	Float Material	Adapter Material
F-46010LX-11G	0.1 to 1.2	0.4 to 4.4	20mm	Teflon	Polypropylene
F-46010LX-15G	0.1 to 1.2	0.4 to 4.4	25mm	Teflon	Polypropylene
F-46020LX-11G	0.2 to 2.0	0.8 to 8.0	20mm	Teflon	Polypropylene
F-46020LX-15G	0.2 to 2.0	0.8 to 8.0	25mm	Teflon	Polypropylene
F-46030LX-11G	0.3 to 3.0	1.0 to 11	20mm	Teflon	Polypropylene
F-46030LX-15G	0.3 to 3.0	1.0 to 11	25mm	Teflon	Polypropylene
F-46050LX-11G	0.5 to 5.0	2.0 to 20	20mm	Teflon	Polypropylene
F-46050LX-15G	0.5 to 5.0	2.0 to 20	25mm	Teflon	Polypropylene

- Models for Liquid with PVDF adapters

MODEL NUMBER	Dual Sca U.S.GPM	le Range LPM	Pipe DN	Float Material	Adapter Material
F-46010LX-11K	0.1 to 1.2	0.4 to 4.4	20mm	Teflon	PVDF
F-46010LX-15K	0.1 to 1.2	0.4 to 4.4	25mm	Teflon	PVDF
F-46020LX-11K	0.2 to 2.0	0.8 to 8.0	20mm	Teflon	PVDF
F-46020LX-15K	0.2 to 2.0	0.8 to 8.0	25mm	Teflon	PVDF
F-46030LX-11K	0.3 to 3.0	1.0 to 11	20mm	Teflon	PVDF
F-46030LX-15K	0.3 to 3.0	1.0 to 11	25mm	Teflon	PVDF
F-46050LX-11K	0.5 to 5.0	2.0 to 20	20mm	Teflon	PVDF
F-46050LX-15K	0.5 to 5.0	2 0 to 20	25mm	Teflon	PVDF

Models listed above are LX variation = units with Anodized Aluminum unions. LP = units with PVC unions.

Notes:

Liquid models calibrated with water, Sp.Gr. 1.0. Custom Sp.Gr. calibrations available. Contact the factory.
Gallons shown are U.S. Gallons.



Blue-White 5300 Business Drive, Huntington Beach, CA 92649 Tel: 714-893-8529 Fax: 714-894-9492 Industries, Ltd. www.blue-white.com Email: sales@blue-white.com

Models with Butt Fusion connections

MODEL NUMBER	Dual Sca U.S.GPM	le Range LPM	Pipe DN	Float Material	Adapter Material
F-46010LX-10G	0.1 to 1.2	0.4 to 4.4	20mm	Teflon	Polypropylene
F-46010LX-14G	0.1 to 1.2	0.4 to 4.4	25mm	Teflon	Polypropylene
F-46020LX-10G	0.2 to 2.0	0.8 to 8.0	20mm	Teflon	Polypropylene
F-46020LX-14G	0.2 to 2.0	0.8 to 8.0	25mm	Teflon	Polypropylene
F-46030LX-10G	0.3 to 3.0	1.0 to 11	20mm	Teflon	Polypropylene
F-46030LX-14G	0.3 to 3.0	1.0 to 11	25mm	Teflon	Polypropylene
F-46050LX-10G	0.5 to 5.0	2.0 to 20	20mm	Teflon	Polypropylene
F-46050LX-14G	0.5 to 5.0	2.0 to 20	25mm	Teflon	Polypropylene

- Models for Liquid with PVDF adapters

MODEL NUMBER	Dual Sca U.S.GPM	le Range LPM	Pipe DN	Float Material	Adapter Material
F-46010LX-10K	0.1 to 1.2	0.4 to 4.4	20mm	Teflon	PVDF
F-46010LX-14K	0.1 to 1.2	0.4 to 4.4	25mm	Teflon	PVDF
F-46020LX-10K	0.2 to 2.0	0.8 to 8.0	20mm	Teflon	PVDF
F-46020LX-14K	0.2 to 2.0	0.8 to 8.0	25mm	Teflon	PVDF
F-46030LX-10K	0.3 to 3.0	1.0 to 11	20mm	Teflon	PVDF
F-46030LX-14K	0.3 to 3.0	1.0 to 11	25mm	Teflon	PVDF
F-46050LX-10K	0.5 to 5.0	2.0 to 20	20mm	Teflon	PVDF
F-46050LX-14K	0.5 to 5.0	2.0 to 20	25mm	Teflon	PVDF

Models listed above are LX variation = units with Anodized Aluminum unions. LP = units with PVC unions.